ANNUAL RISK MANAGEMENT REPORT 2020/21

Summary Risk Register										
Directorate:	•	Update	Create	Insert						
Department:	Corporate Risk Register									
Service:										
Quarter and Year:	Quarter 4 - 2020/21	Date of last review:	31-Dec-20							
Date:	31-Mar-21	Date of next review:	30-Jun-21							

BLACKBURN

Ť.

					Inf	nerent		Re	sidual		Ta	irget					Previous Residual			
Risk Nr	Risk Description	Date Raised	Strength of Existing Controls	L	1	Risk Rating	L	I T	Risk Rating	L	I	Risk Rating	Risk Owner(s)	Key Contact(s)	Risk Status	Last Risk Review Dat	L	 •	Risk Rating	Change in Score
1	Failure to deliver a balanced budget and Medium Term Financial Strategy may result in a Governement Commission taking control of the authority's finances	26-Jan-15	Good	5	5	HIGH	3	5	HIGH	1	2	LOW	Louise Mattinson	Simon Ross, Zoe Evans	Open	29-May-20	3	5	HIGH	-
2	Failure of the assets or failure to manage these in a proactive and co-ordinated way (Assets include Buildings, Infrastructure)	25-May-11	Fair	3	5	HIGH	2	4	MEDIUM	2	2	LOW	Martin Kelly/ Martin Eden	Lee Kinder, Dwayne Lowe	Open	20-Apr-20	2	4	MEDIUM	-
4	The Council is not able effectively influence and shape new partnership structures to respond to changes occurring in the public sector.	07-Feb-12	Good	3	3	MEDIUM	2	3	LOW	2	2	LOW	Denise Park	Alison Schmid / Heather Taylor	Open	19-Nov-19	2	3	LOW	-
5	There is a risk that governance and decision making arrangements fail	25-May-11	Good	2	4	MEDIUM	2	2	LOW	1	1	LOW	David Fairclough	Asad Laher	Open	23-Mar-21	2	2	LOW	-
7	Ensure BwD delivers its statutory function- Emergency Preparedness, Planning, Response, Recovery & BC Promotion (small & med businesses) to protect the Community/enhance the Council's resilience, mitigate reputational and financial damage. Corporate Objectives at risk - 1,2,5,6.	25-May-11	Good	4	5	HIGH	1	5	LOW	1	5	LOW	Denise Park	David Fairclough, Rachel Hutchinson, Sarah Riley	Open	24.03.2021	1	5	LOW	-
7b	Ensure delivery of statutory Civil Contingencies function - Business Continuity Management arrangements in place, planning, training testing & validating & execising procedures & plans: to protect Council's resilience, protect the community,& mitigate financial & reputational damage. Corp Obi 1.2.56 link	22-Sep-16	Good	3	4	MEDIUM	2	4	MEDIUM	1	3	LOW	Denise Park	David Fairclough, Paul Fleming, Rachel Hutchinson, Sarah Riley	Open	24.03.2021	2	4	MEDIUM	-
9	Failure to improve health outcomes within Blackburn with Darwen could result in the communities' health and wellbeing position or conditions deteriorating.	25-May-11	Good	3	4	MEDIUM	3	4	MEDIUM	1	3	LOW	Dominic Harrison	Gifford Kerr	Open	16-Jul-19	3	4	MEDIUM	-
10	Due to the breakdown of community relations or a deterioration of community cohesipn, greater risk of hate crime, extremism, radicalisation or polarisation of communities.	07-Feb-12	Good	4	5	HIGH	2	3	LOW	1	3	LOW	Sayyed Osman	Heather Taylor/Mark Aspin	Open	24-Apr-19	2	3	LOW	-
11	Failure to improve the education and skills for our young people	20-Aug-13	Good	4	4	HIGH	3	3	MEDIUM	2	3	LOW	Jayne Ivory	Jo Siddle	Open	02-May-19	3	3	MEDIUM	-
13	Failure to prevent data loss and privacy incidents (Information Governance) leading to financial/Data loss, disruption or damage to the reputation of the Council	26-Sep-14	Good	5	4	HIGH	3	3	MEDIUM	2	2	LOW	Paul Fleming	Sarah Critchley	Open	06-Mar-20	3	3	MEDIUM	-
14	High profile serious/critical safeguarding incident/case that is known to Council services in light of Covid-19 working arrangements	20-Aug-13	Fair	4	5	нідн	4	5	HIGH	3	5	HIGH	Sayyed Osman (DASS) / Jayne Ivory (DCS)	Paul Lee	Open	05-May-20	3	5	HIGH	Up
15	Failure, at a corporate level, to comply with Health & Safety legislation and provide both a safe working environment for employees and the provision of a safe environment for service users.	01-Apr-20	Fair	4	4	HIGH	3	3	MEDIUM	2	3	LOW	David Fairclough	Fiona Eastwood	Open	23-Mar-21	3	3	MEDIUM	-
17	Cyber Risk - Risk of financial/Data loss, disruption or damage to the reputation of an organisation from compromise of its IT systems.	15-Mar-16	Good	5	5	нідн	3	4	MEDIUM	2	4	MEDIUM	Paul Fleming	Steve Rowe	Open	27-Jan-20	3	4	MEDIUM	-
18	Insufficient budget for service delivery if MTFS income targets from the Growth Agenda are not met.	29-Nov-16	Good	4	5	HIGH	3	4	MEDIUM	3	4	MEDIUM	Martin Kelly	Simon Jones	Open	28-Apr-20	3	4	MEDIUM	-
	The Council is unable to recover its critical functions, core services and income generating functions during the transition and recovery phases of a COVID-19 outbreak, due to financial impacts, high staff absences and a failure of effective business continuity management.	04-May-20	Fair	5	5	HIGH	4	4	HIGH	1	3	LOW	Denise Park / Dominic Harrison (Public Health element)/ David Fairclough (Resilience & Emergency Planning Service)	Gifford Kerr / Rachel Hutchinson	Open	11-Nov-20				-

Appendix 1

The following corporate risks are closed:

Risk 3: IT Infrastructure (Resilience) – Old Town Hall.

Risk 6: Failure to deliver the management, workforce and organisational objectives for workforce reviews within the agreed budget.

Risk 8: Failure to contribute effectively to economic growth within Blackburn with Darwen.

Risk 12: The Council does not effectively capitalise on potential opportunities to improve housing quality or build more houses in the Borough to maximise the income available from the new homes bonus and increased council tax.

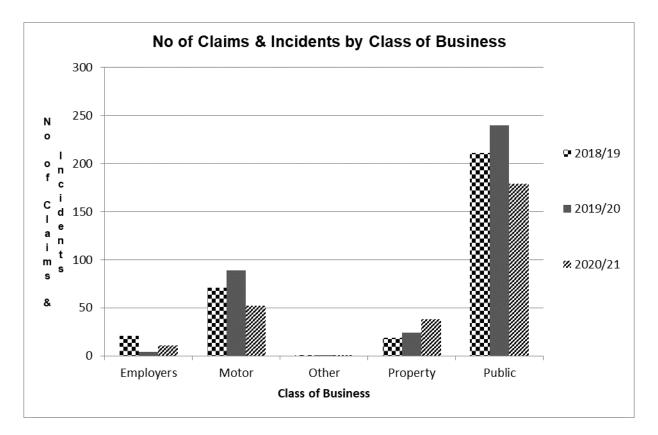
Risk 16: Failure to deliver a robust Medium Term Financial Strategy (MTFS) with adequate reserves to meet unforeseen circumstances and with the resource capacity to deliver statutory services.

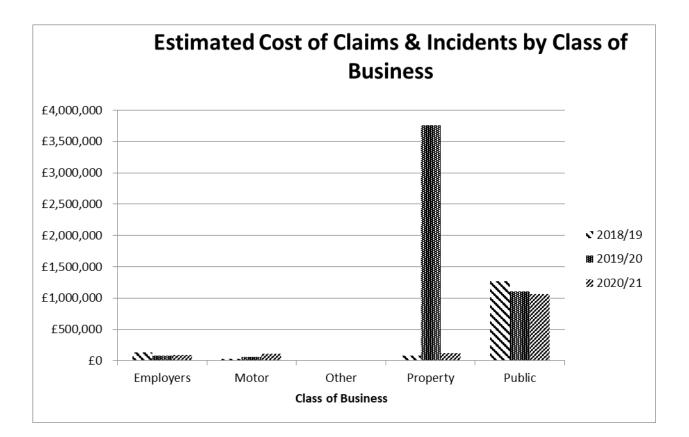
Risk 19: EU Exit - Risk of inadequate planning/preparedness at a national & local level for a "no deal" exit from the EU arrangements.

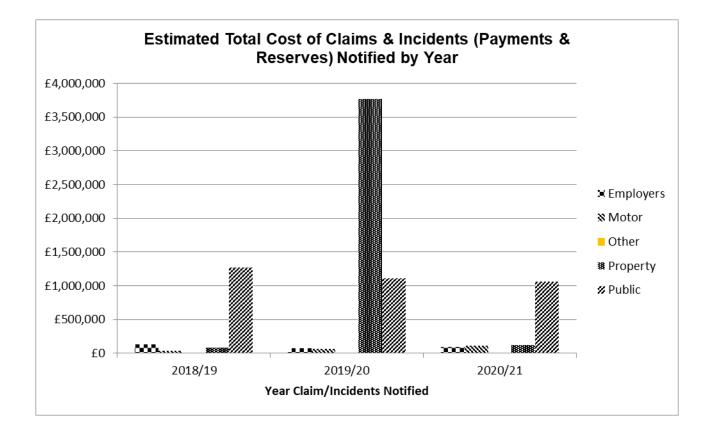
Risk 20: The Council is unable to deliver its critical and core services and functions during the response and mitigation phase of a COVID-19 outbreak, due to high staff absences and a failure of effective business continuity management.

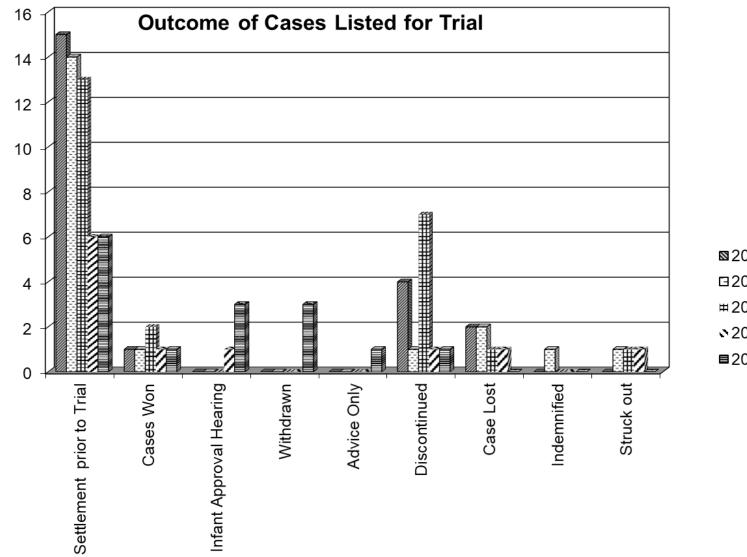
Insurance Claims Statistics and Trends

		2018/19	2	019/20	2	2020/21	Totals		
Policy	No	Value	No	Value	No Value		No	Value	
Employers	21	£134,875	4	£77,956	11	£89,980	36	£302,811	
Motor	71	£33,195	89	£63,873	52	£108,414	212	£205,482	
Other	1	£10,200	1	£8,000	1	£10,000	3	£28,200	
Property	19	£82,217	24	£3,763,319	38	£121,348	81	£3,966,884	
Public	211	£1,272,481	240	£1,106,969	179	£1,063,124	630	£3,442,574	
Totals	323	£1,532,968	358	£5,020,117	281	£1,392,866	962	£7,945,951	









≥2016/17
⊇2017/18
⇒2018/19
≥2019/20
≥2020/21